

2023 San Luis Obispo County State of the Workforce







- 1. Research Objective & Methodology
- 2. Key findings from the SOW Research
- 3. Next steps: Challenges & Opportunities for workforce development in SLO County

Research Objectives

- 1. Measure county workforce characteristics
 - Assess current workforce demographics
 - Analyze workforce needs in infrastructurerelated sectors
 - Analyze performance of key industry clusters
- 2. Assess current economic trends and their impacts on workforce demand and supply
- Identify challenges and opportunities for workforce development in San Luis Obispo County

Methodology

- 1. Conduct executive interviews with key regional stakeholders.
- 2. Compile and analyze economic, employment, and demographic data
- 3. Conduct follow-up interviews to identify challenges and opportunities for workforce development

San Luis Obispo County's economy is recovering from the COVID-19 pandemic more quickly than the rest of the state. The county's unemployment rate has continued to fall, reaching pre-pandemic levels in 2022.

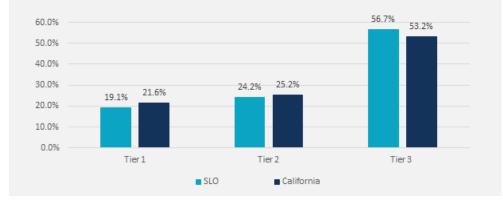
Unemployment Rate, 2018-2022



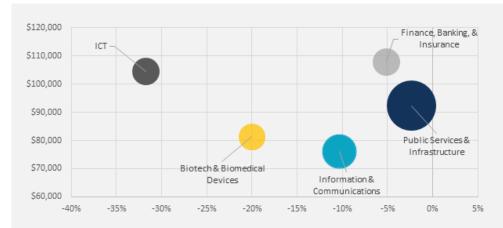
California Employment Development Department (EDD). Local Area Unemployment Statistics, 2018-2023.

The county has a higher concentration of low-wage jobs than the rest of the state, and the share of high-wage jobs is falling.

Job Quality by Tiers (2022)



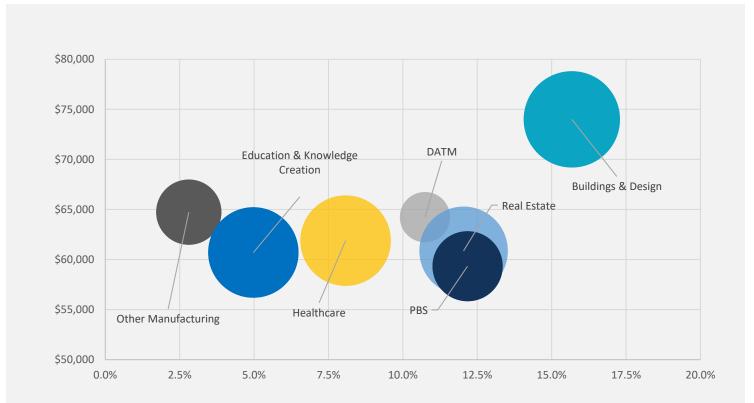
Highest Earning Industry Clusters (2018-2022)



JobsEQ Q3 2022, American Community Survey 2021 5-year estimates.

All of the mid-earning industry clusters, from 2018 to 2022, experienced growth in San Luis Obispo County.

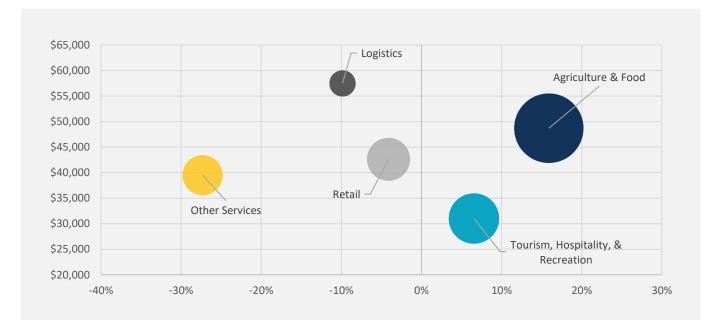
Mid-Earning Industry Clusters (2018-2022)



JobsEQ, 2018-2021.

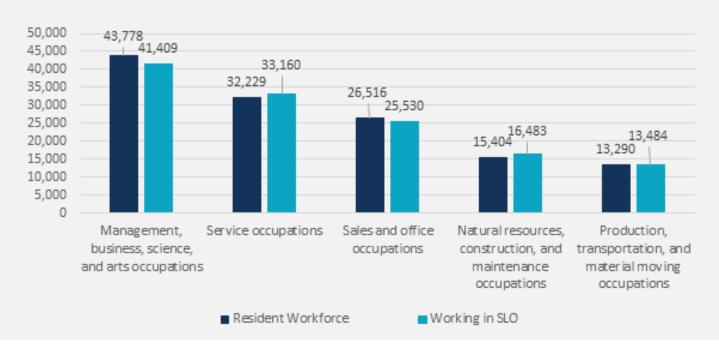
Lowest-earning industry clusters, from 2018 to 2022, experienced mixed growth in San Luis Obispo County, with agriculture and tourism increasing and logistics, retail, and other services declining.

Lowest-Earning Industry Clusters (2018-2022)



San Luis Obispo County has had a difficult time retaining high-level local talent.

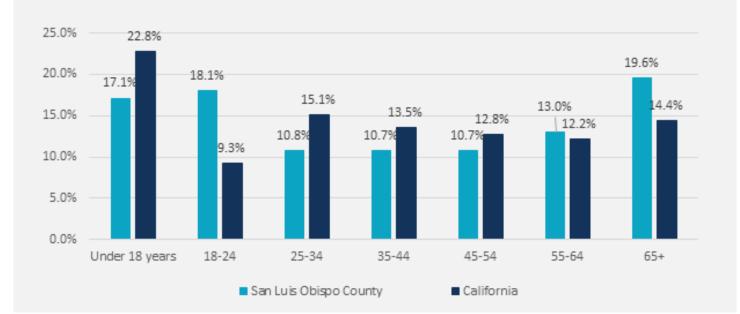
Working Residents and Jobs in San Luis Obispo County (2022)



United States Census Bureau. American Community Survey 5-Year Estimates (2017-2021).

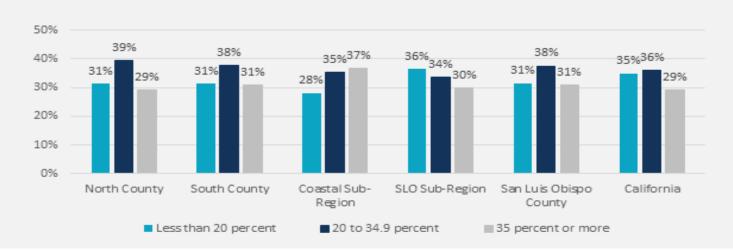
San Luis Obispo County has a "U-shaped" age distribution.

Age Composition in San Luis Obispo County (2021)

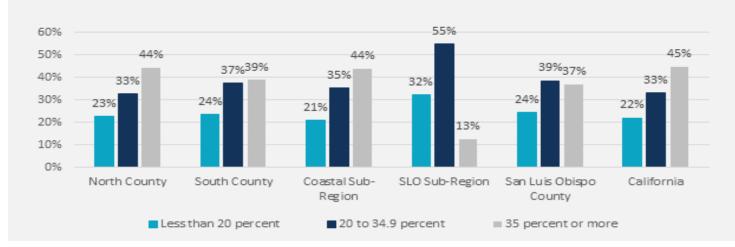


Housing burdens are significant in San Luis Obispo County.

Homeowners' Share of Income Spent on Housing Costs (2021)



Renters' Share of Income Spent on Housing Costs (2021)



United States Census Bureau. American Community Survey 5-Year Estimates (2017-2021).

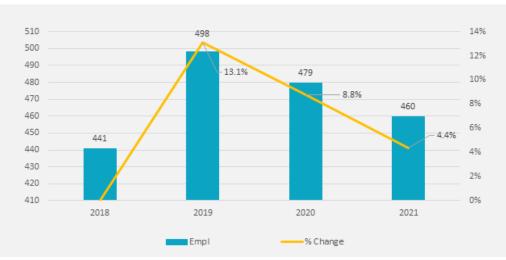
Crucial sectors of the county's infrastructure workforce have lost jobs in recent years. Absent current investments in local talent, future projects may be delayed if workers from outside the region are not available to shore up the county's infrastructure workforce.

Energy Workforce Employment (Cumulative % Change, 2018-2021)



U.S. Department of Energy, United States Energy and Employment Report, 2022.

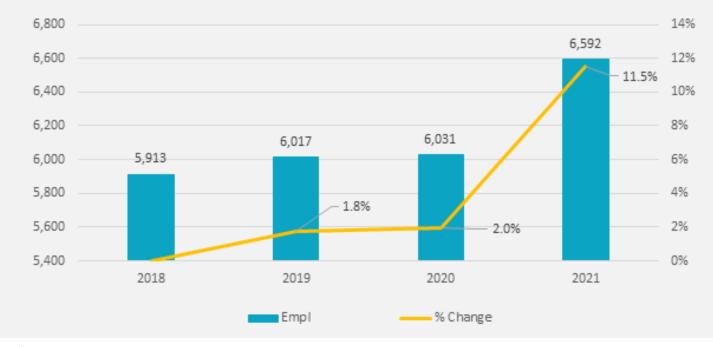
Water Workforce Employment (Cumulative % Change, 2018-2021)



JobsEQ, 2018-2021.

The county's residential construction workforce is aging, and a wave of retirements is approaching.

Residential Construction Workforce Employment (Cumulative % Change, 2018-2021)

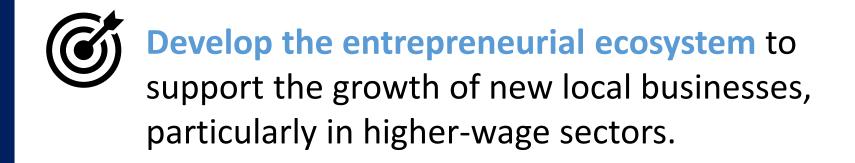


JobsEQ, 2018-2021.

Residential Construction Workforce Employment by Age Range (2021)

| Age Group | 14-24 | 25-34 | 35-44 | 45-54 | 55-64 | 65+ |
|----------------|-------|-------|-------|-------|-------|-----|
| Employment (%) | 8% | 19% | 28% | 20% | 17% | 9% |

Next Step #1: Attract & Retain Talent





Support the needs of remote workers by investing in local transportation and telecommunications infrastructure and better understand their role in the county economy.



Ensure an adequate supply of local affordable housing to ensure that high housing costs do not constrain local labor market growth. Next Step #2: Address Declining Job Quality Develop local employment pathways for higher-wage jobs. Foster connections between local educational institutions and local businesses.



Partner with education providers to fill skills gaps in pathways to higher-wage jobs. Work with Cuesta College, Cal Poly, and labor unions to develop training courses and programs to fill skills gaps. (See Appendix A in the report)



Support local hiring initiatives in high-wage
construction jobs to maximize employment
opportunities for residents that will arise due
to upcoming infrastructure investments.



2023 San Luis Obispo County State of the Workforce



