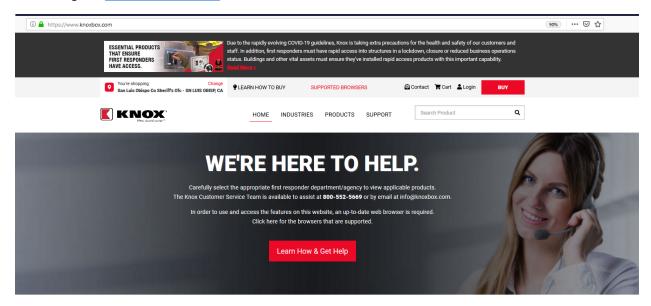
## **Obtaining Knox Box Information Sheet**

1. Please go to www.knoxbox.com

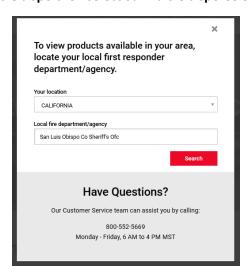


## Knox® Rapid Access System Powered by One Master Key

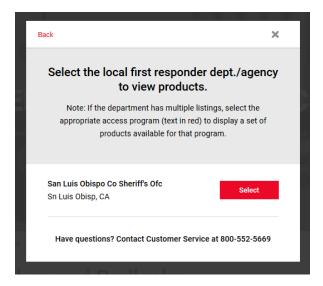
Trusted by thousands of fire and law enforcement agencies for over 40 years, Knox Rapid Access Solutions have provided first responders with immediate access into secure buildings, campuses, residences and commercial properties when it matters most. Removing barriers to entry reduces injuries to responders and minimizes property damage. That's the power of the Knox rapid access system.

- 2. Select the Products tab and select "Gate Keys Switches and Padlocks"
- 3. A box will then pop up

In the "Your location" box select **California** then continue to the Local fire department / agency box and type in **San Luis Obispo** then select **San Luis Obispo Co Sheriffs Ofc** 




4. Another box will pop up that says, "Select the local first responder dept. / agency to view products." Click on the "Select button."



5. You will then be brought to another window please select the Gate & Key Switches "View" tab

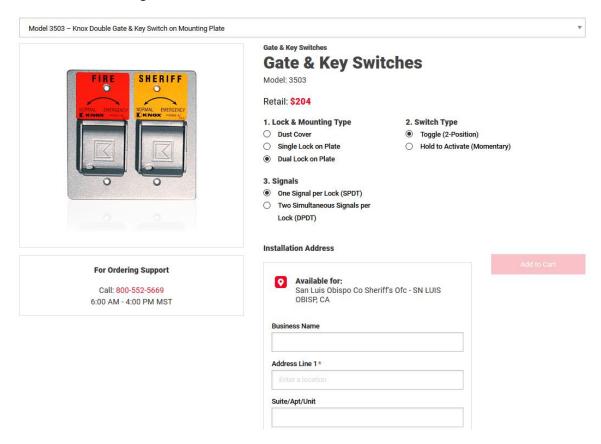
## **Gate Key Switches and Padlocks**



## 2 Products Available



6. You will then be brought to a new window



7. On the Gate & Key Switches section

Under section 1 – Lock & Mounting Type "Dual Lock and Plate" MUST BE SELECTED

Under section 2 – Switch Type you can select either "Toggle or Hold to Activate"

Under section 3 – Signals you can select either "One signal per lock or Two Simultaneous Signals per Lock (DPDT)

- 8. CALL 1 (800) 552-5669 and speak to a representative and order the item over the phone. (This is the request from the company)
- 9. Then complete the Installation Address and click "Add to cart"
- 10. Then complete the purchase.